HYDRAULIC WI2-600 BASE MOUNT WINCH

A compact, versatile, heavy duty winch mounted in a rugged frame. Ideal for:

- Recovery
- Tilt trays and slide backs
- Telecommunications
- Mine Sites
- Logging
- Tractors



PROUDLY MADE IN
AUSTRALIA
AUSTRALIA
FULL 2 YEAR WARRANTY

Hydraulic drive.

Lever operated dog clutch with optional pneumatic cylinder operation. Large diameter drum for long rope life.

Drag brake on the drum to prevent wire rope ballooning when freewheeling. We can produce custom designs if the standard winch just won't do.

DE IN JARRANTY JARRANTY

SPECIFICATIONS

Capacity: 53.4 kN (12,000 lb) Weight: 85kg (without rope)

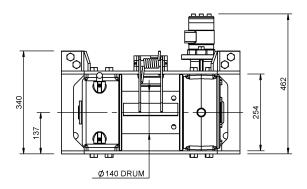
Ratio: 40:1

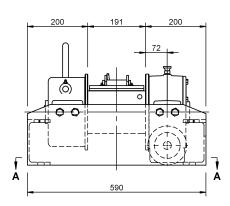
Rec. Wire Rope: 30m x Ø12mm Max Wire Rope: 37m x Ø12mm Hydraulic Oil Requirements 75 litre/min @ 157 bar

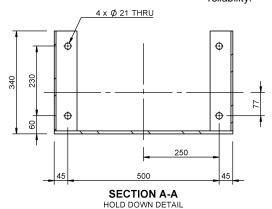
Layer	Line Pull kN	Line Speed @ 75 l/m m/min	Line Speed @ 60 l/m m/min	
1	53.4	8.2	6.6	7.6
2	46.1	9.5	7.7	16.4
3	40.6	10.9	8.8	26.4
4	36.2	12.2	9.8	37.6



All our winches feature hardened and ground worms and bronze worm wheels for long service and reliability.







300

Your Winch Distributor is:



GEARS AND WINCHES

A registered trading name of Winch Industries Pty Ltd 2 Coin Street Moorooka Qld 4105

Ph: (07) 3875 1568 Fx: (07) 3277 4316 www.winch.com.au