
*MASTER®

Winch Power. Built to Order.



Experience the **Power** of Pullmaster Planetary Winches



Strength You Can Depend On



Pullmaster® planetary winches are backed by the strength of TWG, a global leader in the development and manufacture of standard and engineered winch, gearbox and load information systems for worldwide industries.


Headquartered in Tulsa, Oklahoma, TWG is comprised of five companies that specialize in industry-specific winches and supporting electronic systems. They include Tulsa Winch, Inc., dp Winch, Pullmaster Winch, Greer Company and LANTEC Winch & Gear, Inc.

TWG is part of the Dover Corporation, an NYSE-traded, multi-billion dollar corporation that manufactures a diverse range of engineered products and components for commercial and industrial use through more than 50 independent operating companies.



Total Winch Power.

On Land and Sea.



In the inland waterways of Louisiana, a 12-inch dredge excavates sand and gravel that will later be used to make concrete.

A thousand miles away, a tower crane swings a twoton slab of concrete into position—the beginning of a mile-long bridge that will link towns with cities.

In the woods of British Columbia, a grapple loader lifts and loads bundles of raw timber and transports them to a sawmill, where the wood will be used to construct a fishing dock.

Off the coast of Prince Edward Island, a fishing crew springs to life, hoisting up their catch of bluefin before pulling up anchor and heading to shore.

Wherever the world needs lifting and pulling, Pullmaster is there—providing the winch power global industries depend on to work safer, smarter and more efficiently.

Pullmaster Winch Corporation is one of the world's leading manufacturers of planetary hydraulic winches built to order for the commercial fishing, logging, heavy construction, drilling, mining, dredging, and marine construction industries. From our computer-controlled manufacturing facility in Vancouver, British Columbia, Pullmaster builds winches for specific applications using the finest materials, superior engineering and the highest quality craftsmanship. Pullmaster's applied computer technology, integrated manufacturing and computerized production machinery are used in conjunction with our ISO 9001:2000 Quality Management System to produce world-class planetary products.

With one of the industry's most knowledgeable teams of engineers, service technicians, and worldwide distributors, Pullmaster delivers the reliable, high-performance operation and long equipment life you need to get the job done—no matter where you are.



Planetary gearing

Greater efficiency and long equipment life

Anti-friction bearings on all turning components

Trouble-free service, minimum maintenance

Stainless steel drum seal surfaces and rubber coated seals

Corrosion-resistant sealing surface promotes long seal life

Automatic disc brakes

Offers static and dynamic brake functions

Totally enclosed with all moving components running in an oil bath

Ideal for highly corrosive environments and harsh conditions

Computer-controlled manufacturing

Superior quality and construction

Power That's Built to Order.

And when we say **built to order**, we mean it. Pullmaster Winch Corporation manufactures a comprehensive line of planetary hydraulic winches that are built for your specific application. Whether you need equal speed, rapid reverse, recovery or free fall, Pullmaster winches deliver the quality, performance and outstanding reliability you can depend on.

Select Your Options

Cable Drums | Choose from Pullmaster's wide range of optional drum sizes to accommodate larger wire rope storage and conform with prevailing safety regulations as they relate to the ratio between wire rope diameter and drum diameter.



Drum Rotation | Because the automatic disc brake on all Pullmaster winches is activated only when a load is lowered, or in reverse rotation, a definite direction of rotation for hoisting is established. The direction of rotation is determined by looking at the motor side of the winch. Standard rotation for hoisting on all PL and R series models is counterclockwise. Standard rotation for hoisting on all M and H series models is clockwise. As an option, Pullmaster winches are also offered with the direction of rotation for hoisting a load opposite to the standard rotation.



Drum Grooving | All cable drums on Pullmaster planetary winches can be built with wire rope grooving. Please specify the wire rope size that's right for your application.



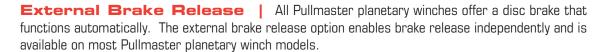
Free Spool A mechanism that permits the wire rope to be pulled off the cable drum by hand. On Pullmaster R series winches, free spooling is a standard feature offered with manual or hydraulically actuated free spool control. Most Pullmaster M and H series winches offer hydraulically actuated free spool.



Free Fall | Several Pullmaster winch models offer a free fall attachment. Choose the free fall option that is right for your application:



- **Emergency Free Fall** enables the full release of a load. Once the emergency free fall function is engaged, the load cannot be stopped before reaching the ground. Much like an emergency load release function on a hydraulic crane, this option is important in applications where a load needs to be dropped at a high velocity.
- Controlled Free Fall allows one-third of the winch's rated line pull capacity to be released in a controlled free fall where the load can be brought to a smooth stop at any point on the way down.
- Combination Emergency and Controlled Free Fall offers both free fall options.





Hydraulic Motor | Pullmaster planetary winches are powered by hydraulic gear motors for systems up to 2500 psi. For applications in high-pressure hydraulic systems, Pullmaster winch models are offered with hydraulic piston motors.



Equal Speed

Pullmaster Equal Speed planetary winches offer maximum torque in both directions of rotation and give operators maximum control over the load. In applications that require precise lifting and lowering and load suspension, Pullmaster Equal Speed winches deliver the industry's most reliable performance. Ideal for a wide range of applications or special operations.

- Pulling capacities from 1,100 to 85,000 lbs (4.9 to 374.0 kN)
- Static and dynamic integral brake
- Optional hydraulic motors
- Ideal for a wide range of applications





Rapid Reverse



Pullmaster Rapid Reverse planetary winches provide reverse speeds that are 4.5 times faster than forward speeds. In applications that include lighter loads or swing functions, Pullmaster's Rapid Reverse winches create less resistance and increase cycle times and productivity. Ideal for a variety of applications including fishing, dredging and marine applications.

- Pulling capacities from 3,800 to 85,000 lbs (16.9 to 374.0 kN)
- Static and dynamic integral brake
- Ideal for a wide range of applications and special operations

Free Fall

Pullmaster hydraulic planetary winches with Free Fall enable operators to lift and lower loads at controlled speeds or lower at high velocities. Pullmaster's Free Fall option is available in Emergency Free Fall, Controlled Free Fall or Combination Emergency and Controlled Free Fall on several Pullmaster Equal Speed or Rapid Reverse winch models.

- Emergency Free Fall enables the full release of a load much like an emergency load release function on a hydraulic crane. Ideal in applications where a load needs to be dropped at a high velocity.
- Controlled Free Fall allows one-third of the winch's rated line pull capacity to be released in a controlled free fall where the load can be brought to a smooth stop at any point on the way down.
- Combination Emergency and Controlled Free Fall offers both free fall options.
- Pulling capacities from 2,000 to 50,000 lbs (8.9 to 222.4 kN)
- Static or dynamic integral brake
- Optional hydraulic motors



Recovery



Pullmaster Recovery winches are ideal for pulling and recovering heavy equipment and vehicles. Pullmaster offers four winch models specifically designed for heavy-duty recovery operations.

- Pulling capacities from 11,021 to 15,492 lbs (49.0 to 68.6 kN)
- Hydraulic or manual free spool feature comes standard. Free spool feature permits the wire rope to be pulled off the cable drum by hand.
- Ideal for mobile pulling operations





- Hydraulic gear motor
- Spring-applied, pressure-released, automatic multi-disc brake
- Over-running clutch enables free rotation in the hoisting direction without affecting the brake.
- During lower operations, the over-running clutch locks causing the disc brakes to rotate between a series of divider discs. Dynamic braking is then achieved by modulation of the winch control valve handle. When the control is returned to neutral position, the brake applies automatically.
- A counter-balance valve is not required for smooth and positive "Down" control.



PL Series

Equal Speed in Both Directions

Model	Bare	Drum	Full 0	D 0 3		
iviodei	Line Pull	Line Speed	Line Pull	Line Speed	Drum Capacity	
PL1-12-227-1	1,100 lb	78 fpm	821 lb	104 fpm	1/4" - 87 ft	
PL1-12-227-1	4.9 kN	24 m/min	3.7 kN	32 m/min	27 m	
PL2-12-228-1	2,204 lb	83 fpm	1,633 lb	111 fpm	5/16" - 122 ft	
PLE-12-220-1	9.8 kN	25 m/min	7.3 kN	34 m/min	37 m	
PL2A-12-228-1	1,285 lb	142 fpm	952 lb	189 fpm	5/16" - 122 ft	
PLEA-12-220-1	5.7 kN	43 m/min	4.2 kN	58 m/min	37 m	
PL5A-12-212-1	5,000 lb	60 fpm	3,698 lb	82 fpm	7/16" - 110 ft	
PLJA-12-212-1	22.2 kN	18 m/min	16.4 kN	25 m/min	34 m	
PL5-12-210-1	4,500 lb	135 fpm	3,328 lb	183 fpm	7/16" - 110 ft	
PL5-12-210-1	20.0 kN	41 m/min	14.8 kN	56 m/min	34 m	
DI E 40 044 4	4,000 lb	72 fpm	3,098 lb	92 fpm	7/16" - 110 ft	
PL5-12-211-1	17.8 kN	22 m/min	13.8 kN	28 m/min	34 m	
DI E 40 042 4	2,000 lb	142 fpm	1,479 lb	191 fpm	7/16" - 110 ft	
PL5-12-213-1	8.9 kN	43 m/min	6.6 kN	58 m/min	34 m	
DI 0 2 20 4	7,000 lb	122 fpm	5,202 lb	164 fpm	1/2" - 196 ft	
PL8-3-30-1	31.1 kN	37 m/min	23.1 kN	50 m/min	60 m	

A CAUTION:

WARNING:

The last 5 wraps of cable must be left on the drum to assist the cable clamp in holding the load. Winches and capstans are not intended to be used for lifting or moving of persons.



M Series: **Equal Speed**

High-performance, high-efficiency planetary winch with equal speed in both directions. The M series offers exceptionally smooth lowering control of the maximum rated load in a step-less operation.

- Hydraulic gear motor
- Spring-applied, pressure-released, automatic multi-disc brake
- Over-running clutch enables free rotation in the hoisting direction without affecting the brake.
- During lower operations, the over-running clutch locks causing the disc brakes to rotate between a series of divider discs. Dynamic braking is then achieved by modulation of the winch control valve handle. When the control is returned to neutral position, the brake applies automatically.
- A counter-balance valve is not required for smooth and positive "Down" control.

H Series: Rapid Reverse

High-performance, high-efficiency planetary winch with rapid reverse speed 4.5 times faster than forward speed. In reverse rotation (lowering), the maximum load can be positively controlled at a line speed equal to the hoisting speed.

- Hydraulic gear motor
- Spring-applied, pressure-released multi-disc brake with static and dynamic functions
- During hoisting, the hydraulic motor drives direct into the planetary reductions without affecting the brake assembly. When forward rotation is stopped, an over-running clutch will lock and the multi-disc brake will positively hold the maximum load.
- During lowering, the brake is released automatically and then modulated for the desired lowering speed by a single control lever.
- A counter-balance valve is not required for smooth and positive "Down" control.

M Series Equal Speed in Both Directions H Series Rapid Reverse

No. del	Bare	Drum	Full C	D C		
Model Line Pull		Line Speed*	Line Pull	Line Speed*	Drum Capacity	
ME 2 020 4	6,000 lb	69 fpm	4,091 lb	101 fpm	1/2" - 152 ft	
M5-3-230-1	26.7 kN	21 m/min	18.2 kN	31 m/min	46 m	
M8-3-30-1	8,500 lb	116 fpm	5,795 lb	170 fpm	1/2" - 152 ft	
H8-3-30-1	37.8 kN	35 m/min	25.8 kN	52 m/min	46 m	
M8A-3-30-1	7,000 lb	135 fpm	4,773 lb	199 fpm	1/2" - 152 ft	
H8A-3-30-1	31.1 kN	41 m/min	21.2 kN	61 m/min	46 m	
M8B-3-30-1	3,790 lb	249 fpm	2,584 lb	366 fpm	1/2" - 152 ft	
H8B-3-30-1	16.9 kN	76 m/min	11.5 kN	111 m/min	46 m	
M12-3-97-1	12,121 lb	104 fpm	7,143 lb	176 fpm	5/8" - 222 ft	
H12-3-97-1	53.9 kN	32 m/min	31.8 kN	54 m/min	68 m	
M12B-3-97-1	6,120 lb	205 fpm	3,606 lb	348 fpm	5/8" - 222 ft	
H12B-3-97-1	27.2 kN	63 m/min	16.0 kN	106 m/min	52 m	
M18-3-101-1	18,000 lb	122 fpm	11,288 lb	195 fpm	3/4" - 170 ft	
H18-3-101-1	80.1 kN	37 m/min	50.2 kN	59 m/min	43 m	
M25-7-86-1	25,000 lb	140 fpm	16,860 lb	207 fpm	7/8" - 140 ft	
H25-7-86-1	111.2 kN	43 m/min	75.0 kN	63 m/min	43 m	
M25B-7-86-1	12,698 lb	273 fpm	8,564 lb 405 fpm		7/8" - 140 ft	
H25B-7-86-1	56.5 kN	83 m/min	38.1 kN	124 m/min	43 m	
M50-7-86-1	50,000 lb	69 fpm	33,889 lb	102 fpm	1 1/4" - 177 ft	
H50-7-86-1	222.4 kN	21 m/min	150.7 kN	31 m/min	54 m	
M75-7-191-1	75,000 lb	72 fpm	41,748 lb	129 fpm	1 1/8" - 727 ft	
H75-7-191-1	333.3 kN	22 m/min	185.6 kN	39 m/min	222 m	

^{*}For **H Series** reversing speeds, multiply the line speeds listed by a factor of 4.5.

HL Ser		Rapid Reverse & 2-Speed Forward							
	Low Speed			High Speed					
Model	Bare Drum		Full Drum		Bare Drum		Full Drum		Drum Capacity
	Line Pull	Line Speed	Line Pull	Line Speed	Line Pull	Line Speed	Line Pull	Line Speed	
HL25-7-86-1	25,000 lb	140 fpm	16,860 lb	207 fpm	5,357 lb	651 fpm	3,613 lb	965 fpm	7/8" - 140 ft
TL23-/-86-1	111.2 kN	43 m/min	75.0 kN	63 m/min	23.8 kN	198 m/min	16.1 kN	294 m/min	43 m



Recovery

High-performance, high-efficiency recovery winch with power in both directions. Standard free spool feature can be manually or automatically engaged. Ideal for tough mobile pulling applications or operations that require maximum control when lifting and lowering loads.

- Spring-applied, pressure-released multi-disc brake with dynamic and static function
- A counter-balance valve or hydraulic brake valve is not required for dynamic braking.
- Free spool feature permits the wire rope to be pulled off the cable drum by hand.



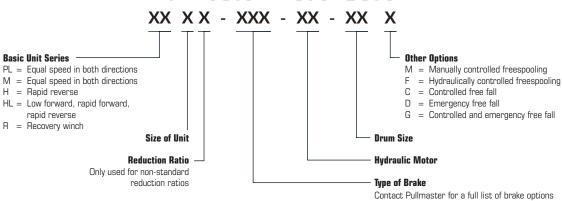
R Series	ries Planetary Recovery W					
Model	Bare	Drum	Full	Dogges Compositor		
iviodei	Line Pull	Line Speed	Line Pull	Line Speed	Drum Capacity	
R5-12-70-1M	11,020 lb	37 fpm	5,573 lb	74 fpm	1/2" - 209 ft	
R5-12-70-1F	49 kN	11 m/min	24.8 kN	23 m/min	63 m	
R7-15-135-1M	15,429 lb	28 fpm	9,000 lb	49 fpm	5/8" - 124 ft	
R7-15-135-1F	68.6 kN	9 m/min	40.0 kN	15 m/min	38 m	

▲ CAUTION:	A WARNING:		
The last 5 wraps of cable must be left on the drum to assist the cable clamp in holding the load.	Winches and capstans are not intended to be used for lifting or moving of persons.		



www.team-twg.com

Pullmaster Model Code





Pullmaster Winch Corporation 8247 130th Street, Surrey, B.C. Canada V3W 7X4

Voice: 604-594-4444 Fax: 604-591-7332

Email: sales@pullmaster.com www.team-twg.com

Contact your Pullmaster sales representative for more information on winch options and features.

As a leader in product innovation, Pullmaster is committed to the ongoing improvement of its equipment. Pullmaster Winch Corporation reserves the right to make changes to our products without notice.

Pullmaster is part of TWG, a global leader in standard and engineered winch, gearbox and load information systems.