12V OR 24V DC ELECTRIC BASE MOUNTED WINCH W8-600

PERFORMANCE

GEARBOX

€ DRUM

510

590

24 Volt

12 Volt

The rugged and dependable EW8 electric winch in a heavy duty base mounted steel frame. Engineered for long and reliable service in many situations.

- Heavy Load Positioning
- Recovery
- Telecommunications
- 12v or 24v electric drive.

Complete with reversing solenoid control pack with plug in hand control. Optional wireless remote control.

PROUDLY MADE IN AUSTRALIA FULL 2 YEAR WARRANTY Lever operated dog clutch. Large drum diameter to extend rope life. Drag brake and spring loaded rope leveller on the drum to control wire rope ballooning. Wire rope can be supplied as an option. We can produce custom designs if the standard winch just won't do.


SPECIFICATIONS

Capacity: 35.6 kN (8,000 lb) Weight: 60kg (without rope) Ratio: 462:1

Rec. Wire Rope: 26m x Ø8mm				Bare Drum (Layer 1)			
ROPE LENGTH CAPACITY			Line Pull	No Load	35.6 kN	No Load	35.6 kN
LAYER		CUMMULATIVE	Line Speed	3.9 m/min	1.2 m/min	4.1 m/min	1.4 m/min
	(mm)	LENGTH (m)	Current	50 Amps	250 Amps	30 Amps	120 Amps
1	97	5.3		Full Drum (Layer 5)			
2	113	11.4		Full Diulii (Layer 3)			
2	113	11.4	Line Pull	No Load	23.8 kN	No Load	23.8 kN
3	129	18.4					
4	145	26.2	Line Speed	5.8 m/min	1.8 m/min	6.1 m/min	2.1 m/min
5	161	35.0	Current	50 Amps	250 Amps	30 Amps	120 Amps

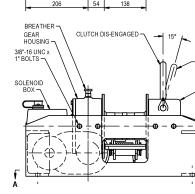
6X Ø 14.3 THRU-

CLUTCH HOUSING

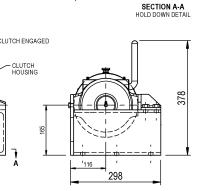




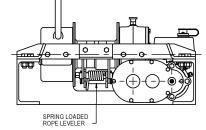
All our winches feature hardened and ground worms and bronze worm wheels for long service and reliability.



Ø89 DRUM



166



298

숭

Ð

GEARS AND WINCHES A registered trading name of Winch Industries Pty Ltd 2 Coin Street Moorooka Qld 4105 Ph: (07) 3875 1568 Fx: (07) 3277 4316 www.winch.com.au

Your Winch Distributor is: